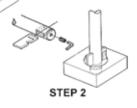
Cap Screw Counterbores Multil-Tool System

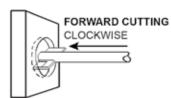
Forward Counterbore Set

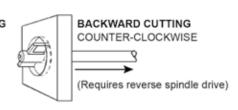
OPERATION FOR FORWARD AND BACKWARD APPLICATIONS

- · STEP 1: Select appropriate pilot holder and blade for screw size needed
- STEP 2: Insert blade into pilot holder and tighten set screw
 - A) FORWARD COUNTERBORING: Use in clockwise direction
- B) BACKWARD COUNTERBORING: Use in reverse spindle, counter-clockwise direction









- Simple design for standard cap screws
- More chip clearance
- Used in confined areas
- Using the same pilot holder you can forward counterbore or backward counterbore and spotface

Description	Code
SETS – 10 Pieces – One blade and one pilot holder for screw sizes No. 10, 1/4", 5/16", 3/8", and 1/2"	311031

Call your Local KAR Distributor for all your KAR needs!

Find them at WWW.KAR.CA, click FIND A DISTRIBUTOR